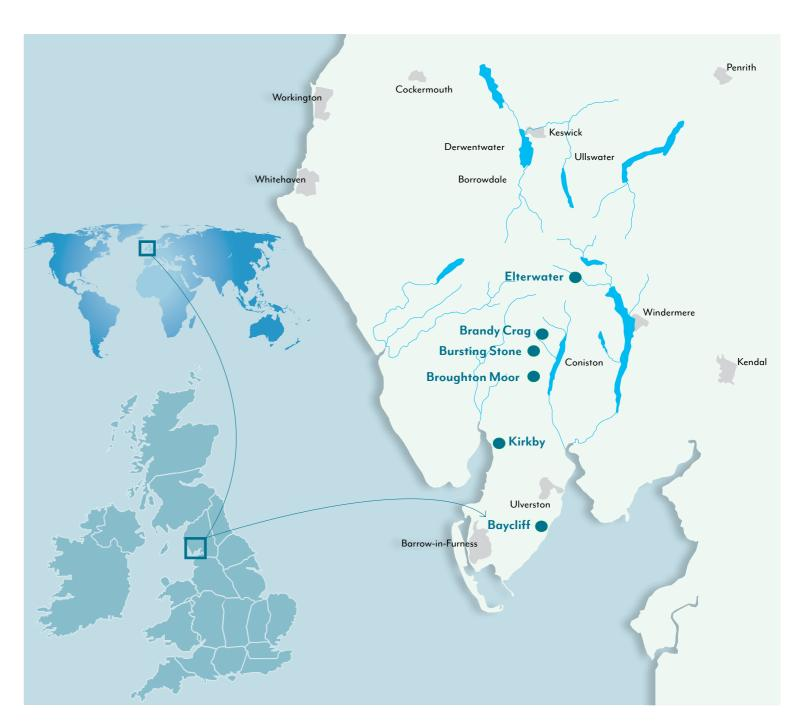


The Baycliff quarry is situated on the outskirts of the historic market town of Ulverston and was formed in the Carboniferous period over 250 million years ago. Baycliff is one of the hardest and most durable limestones available for use in construction.

Baycliff Caulfeild is a buff coloured limestone with light coffee mottling which is available in honed and flame finishes. Baycliff limestone is a versatile material, used by architects and designers to create distinctive, durable floors and interior fittings of great character.








The benefits of Burlington Natural Stone

Burlington Stone is one of the finest most durable stones in the world. Due to the outstanding technical properties of the natural stone, it is a material that is extremely practical, hard wearing and easy to clean and maintain. The character and natural beauty inherent within Burlington's stone allows it to be used for both internal and external applications, for example, flooring, external and decorative wall cladding and swimming pools.

Dense and durable Colour-fast Chemically inert Stain resistant Non combustible






Reasons to use Burlington Stone


- Low maintenance costs
- Low water absorption
- Tried and Tested Established 1843
- A British family owned business with long traditions and values
- Certified to ISO14001 and aiming to utilise 100% of the rock extracted
- Harvested rain water used in the production
- Aesthetic beauty of the stone
- Work closely with the BRE and The National Parks Authority


• International pedigree of landmark bespoke projects

• High performance characteristics, suitable for both internal and external use in construction projects.

- Cover image: Baycliff Caulfeild antique tiles.
 Baycliff Caulfeild tiles in a honed finish.
 Baycliff Caulfeild and Lord mixed random length bands.
 Floor, bench tops and skirting using Baycliff Lord and Caulfeild limestone.
 Baycliff Caulfeild cropped walling.







PROJECTS




- Baycliff Caulfeild antique tiles.
 Baycliff Caulfeild cropped walling.
 Baycliff Caulfeild and Lord mix.
 Baycliff Caulfeild and Baycliff Lord limestone.
 Baycliff limestone cropped walling and honed coping.













BayC 02







BayC 04



BayC 09

BayC12









BayC 17

NOTE: The colours shown are indicative only and would encompass the colour variations available from our stocked range of products. For any bespoke requirements, the customer can determine their specific needs for the project and product choices can be made after reference to detailed samples. The uniqueness of Burlington natural stone means colour tone and markings can change as a consequence of its extraction from different stone seams and the finish carried out to its surface.



BayC 08





FLAME TEXTURED: Heat and water combine to achieve a regular textured finish.



GRITBLASTED: A high-pressure airline projects coarse-grained abrasives, giving a regular non slip finish.



POLISHED: A smooth high gloss finish, produced by using a polishing head. For limestone only.



SANDED: The top surfaces of sawn slabs are coarsely diamond sanded to produce a non slip finish.

Echoing the depth and diversity of Burlington's natural stone colour palette and product offering is the range of smooth and textured finishes that can be specified. Indeed it is the combination of such USPs that makes Burlington a unique proposition on the global stage. With each finish having its own place subject to its applied environment, specifiers and homeowners can choose from:

NOTE: The colours shown are indicative only and would encompass the colour variations available from our stocked range of products. For any bespoke requirements, the customer can determine their specific needs for the project and product choices can be made after reference to detailed samples. The uniqueness of Burlington natural stone means colour tone and markings can change as a consequence of its extraction from different stone seams and the finish carried out to its surface.



HONED: A smooth finish with a slight sheen, produced by using a polishing head.

Delivering **Environmental Sustainability**

Burlington is certified to ISO 14001 Management Systems

U KAS Ł *N*I BS EN 12326-150 14001

Burlington Stone seeks to encourage and implement a range of practises that actively minimise the impact on the surrounding environment from its guarrying operations, and endeavours to extend its waste management techniques to maintain a sustainable industry for the future.



- Do not pollute environment
- No harmful chemicals
- Simple processes
- Recycle
- Friendly extraction techniques
- Active by-products from the production process itself
- Quarry restoration
- Low impact on nature

breeam

Delivering **Environmental Sustainability**



SUSTAINABILITY

In recent years more and more of the waste slate has been used to produce Burlington's secondary products. These include slate mulch for paths and gardens, water features, paving, lintels etc. and even the material from years ago is recycled to produce 'weathered' walling stone - a product which is very popular when repairing or matching of old walls is required. These initiatives have led to all the waste from one particular quarry being used.

The production processes use water from private reservoirs; this water is then recycled using a filter press and the clean water returned to the machines.

Two quarries have Waste Exemption licences enabling the importation of soils and subsoils for landscaping work. This also involves the use of leaves obtained from the local authorities that sweep the Lakeland roads each year between October and January. This material is allowed to compost for two to three years before being used for landscaping.

LANDSCAPE IMPACT & RESTORATION At Baycliff Caulfeild guarry an 80 hectare tree planting scheme has been carried out under the Woodland Challenge Fund. This incorporates several species of native woodland including alder, juniper, sessile oak, rowan and birch. A new footpath linked to a small car park by wooden walkways is open to the public and not only will this scheme mature with time, it will also serve as a screen for the quarrying operations.

Two of Burlington's quarries are bounded by Sites of Special Scientific Interest; the one at Kirkby because of the heather moorland and at Elterwater for the oak woodland and its associated lichens and mosses. In the case of Elterwater quarry a program of rhododendron eradication is under way to prevent this invasive plant from spreading into the SSSI. Other potential problems identified by Natural England such as Himalayan Balsam and Japanese Knotweed are regularly treated each year wherever they occur.

CARBON REDUCTION Producing any kind of dimensional stone has high energy requirements. At Burlington's main production plant the large stoneworking machinery is regulated by modern control-gear designed to reduce start-up loads and consequently cut down the overall electrical usage.

Quarry and road-going vehicles are replaced on a regular basis (wherever possible to Tier Ill standard) to ensure that emission levels are kept to a minimum. Because personnel are drawn from a wide area (mainly within the National Park), transport is provided for the majority of the workforce. This, in turn, reduces the number of vehicles visiting the site each day. By providing a source of aggregate material in the central area of the Park, the 'mineral miles' and therefore carbon emissions associated with importing other stone are reduced.

ROCK EXTRACTION

All of Burlington's quarries use the same method of extraction which involves the use of diamond wire saws. This technique was originally pioneered in the Italian marble industry and ensures that the rock is 'released' from the face in as gentle a way as possible by undercutting the entire section of rock prior to splitting it into manageable sizes. Gunpowder is used for this because of its low velocity of detonation and therefore minimal effect on the rock.



This data sheet describes Baycliff limestone which is guarried in Cumbria. Baycliff limestone is an attractive stone with rich natural markings. It is a versatile material, used by architects and designers to create distinctive, durable floors and interior fittings of great character. Baycliff limestone is well suited for specification in attractive paving schemes and for use in landscaping designs.

SUMMARY OF KEY TECHNICAL DATA:

PETROGRAFIC ANALYSIS	Limestone, Bioclastic. Early Cambrian age.
FLEXURAL STRENGTH*	9-13 mPa
HONED SLIP RESISTANCE	50 SRV
ABSORPTION	0.45%
ABRASION RESISTANCE	22.5 MAV

* NOTE: Flexural strength is dependent on a suitable bed.

DESCRIPTION

SHA PE AN D SI ZE: Baycliff limestone is extracted using modern diamond wire cutting technology, then cut to the specified size and shape using a combination of computer controlled machinery and traditional craftsmanship. Waste material from the extraction process is crushed and supplied as aggregate.

SURFACE CHARACT ERISTICS :

The quarry beds produce two distinct stones: Lord, an oatmeal coloured stone with dark cream markings which is available in a honed finish, and Caulfield, a buff stone with light coffee mottling which is available in honed and flame textured finishes.

DENSITY: 2647 kg/m3.

Performance characteristics

STR UCT URAL AN D MECHANICAL : Baycliff limestone has high abrasion resistance, compressive strength and modulus of elasticity (see Table 1). Baycliff limestone also has good slip resistance (see Table 2), making it suitable for flooring and exterior paving.

FIR E: Baycliff limestone is non-combustible.

GASES AND LIQUIDS:

Baycliff limestone has goodweather resistance (see Table 3): it is has a low porosity, a good resistance to salt and is unaffected by common chemicals, making it suitable for all except the most exposed conditions.

BIOLO GICAL : Baycliff limestone will not rot, does not encourage growth of mosses or lichens and is not liable to insect or vermin attack; it is compatible with most other building materials.



TH ERMAL: The thermal conductivity of the material is approximately 2.0 W/mK; it is dimensionally stable, with a thermal coefficient of expansion of approximately 10 x 10-6.

Handling & Storage

Baycliff limestone is a dense, heavy material; vehicular access should be provided to a storage area close to the point of installation.

Take care on site to prevent damage to the material: when not crated it should be stacked on edge on timber bearers and protected with building paper or plastic sheeting.

Baycliff limestone is an inert material and inherently safe if handled with due caution:

- Safe lifting techniques should always be used.
- Protective clothing should be worn to avoid cuts from sharp edges.
- Wear eye protection when machining, drilling or cutting.
- Dust arising from dry machining contains silica, which can be a long-term health hazard if inhaled in significant quantities for extended periods: use a suitable dust mask.

MAINTENANCE

When correctly detailed and fixed, Baycliff limestone is a naturally durable material which requires very little maintenance. Guidance on the maintenance of natural stone is given in BS 8221-1:2000: 'Code of practice for cleaning and surface repair of buildings. Cleaning of natural stones, brick, terracotta and concrete'.

Remove marks and spills with a damp cloth; use white spirit for stubborn residues. Smooth finishes can be buffed with a nylon scrubbing pad to restore shine.

Textured surfaces tend to retain more dust: vacuum clean if necessary; remove all traces of dirty water after cleaning and buff with a medium-stiff brush.

Baycliff limestone can be treated with surface impregnation to repel grease: contact Burlington for advice if this technique is being considered.

REFERENCES

Visitors are welcome to view completed applications of Burlington stone at our Cumbria offices.

For up-to-date news and information on the worldwide use of Burlington stone and Burlington slate for commercial, domestic and landscaping applications, visit our web site: www.burlingtonstone.com

Fi

Но *Test carried out to BS EN 14231: 2003 using a pendulum tester and Four S rubber slider developed by RAPRA Technology Ltd. Pot m value hig mo low

Table 3 Gases and liquids

PRODUCT DATA



Table 1 Structural properties

Property		Test method	Typical value
Abrasion resistance (n	۲m)*	BS EN 14157:2004	22.5 (intensive)
Compressive strength perpendicular (MPa) Mean Lowest expected	Dry Wet Dry Wet	BS EN 1926:1999	121.44 106.40 106.35 98.87
Flexural strength 3-poi perpendicular (MPa) Mean Lowest expected	nt Dry Wet Dry Wet	BS EN 12372:1999	11.61 11.50 8.86 9.90
Flexural strength 4-poi perpendicular (MPa) Mean Lowest expected	nt Dry Wet Dry Wet	BS EN 131361:2001	9.83 8.85 6.61 6.63

*BRE 1P10/00 proposes guidance on the interpretation of wide wheel abrasion results. The guidance values presented are as follows:

Abrasion resistance value < 23 23 - 30

> 30

Suggested usage

Intensive (e.g. shopping malls) Moderate (e.g. office buildings) Individual (e.g. houses)

Table 2 Potential for slip

nish	Orientation	Surface roughness R _z µm	Average slip value* Dry	o resistance Wet
oned	A 180° to A	5.2	51 50	26 26

Potential for slip	Pendulum
high	≤ 25
moderate	25 - 35
low	35 - 65
extremely low	> 65

Property	Test method	Typical value
Water absorption (%)	BS EN 13755:2002	0.45
Open porosity (%)	BS EN 1936:1999	1.69
Porosity (%)	BR 141:1989	1.82
Saturation coefficient	BR 141:1989	0.67
Freeze-thaw (MPa) Flexural strength after 50 cycles Mean Dry Wet Lowest expected Dry Wet	BS EN 12371:2001 (conditioning) BS EN 12372:1999 (testing)	7.04 6.76 2.33 1.20
Salt crystallisation (%) Average weight loss 15 cycles	BS EN 12370:1999	1.68

Tests carried out by Sandberg Consulting Engineers. Report reference: 28556/G/6.

USA Product Data

GENERAL REQUIREMENTS:

The stone should have characteristics equal to or better than the following:

Absorption (C97)	0.72%
Density (C97)	2,618kg/m ³ (163lb/ft ³)
Compressive Strength (C170)	
Modulus of Rupture (C120)	
Abrasion Resistance (C241)	

Samples, prices and conditions of sale will be supplied on request. We will gladly provide you with current details of availability and lead times and will be happy to provide firm quotations for individual projects on the basis of drawings and/or Bills of Quantities.

TECHNICAL SUPPORT

We are always happy to provide technical advice on the specification of Burlington stone for new build or refurbishment projects.

We offer in-depth project consultation and a wide range of support services including:

- a technical advice line: call (972) 985 9182.
- estimating;
- computer-aided detailing;
- copies of relevant test results;
- a range of printed technical support material;
- product samples;
- help and advice on meeting national building regulations.

REFERENCES

For up-to-date news and information on the worldwide use of Burlington stone and Burlington slate for commercial, domestic and landscaping applications, visit our web site: www.burlingtonstone.com

INFORMATION

The information on this sheet is for guide purposes only: please contact your local representative for current information. The sizes shown are preferred maximum sizes and are not available in large quantities. Thicker section material is available. This stone is suitable for paving and interior applications such as flooring, cladding, sills, benches and counters. It is only suitable for exterior cladding where it is not going to be subjected to continuous freeze/thaw cycling or many continuous days below freezing.

The Baycliff Limestone is extracted from two distinct beds (Caulfeild and Lord) and comparison of the density and water absorption results shows that the index parameters of the stones are very similar. The stone is suitable for reception desks, credenzas and the like but not for kitchen worktops.

USA - PRODUCT DATA



HONED / SANDED

	¹⁹ /" 32	³ /"	1"	1 ¹ / ₄ "
Flooring	24" × 16"	36"×24"	48"×26"	48"×26"
Cladding etc	24" x 16"	36" x 24"	48" x 26"	48" x 26"
Counters*	NA	60" x 24"	60" × 24"	60"×26"

GRITBLASTED

	¹⁹ /" 32	³ /"	1"	1 ¹ / ₄ "
Flooring	24"×16"	36"×24"	48"×26"	48"×26"
Cladding etc	24" × 16"	36" × 24"	48" x 26"	48" × 26"
Counters*	NA	60" x 24"	60" × 24"	60"×26"

FLAME TEXTURED

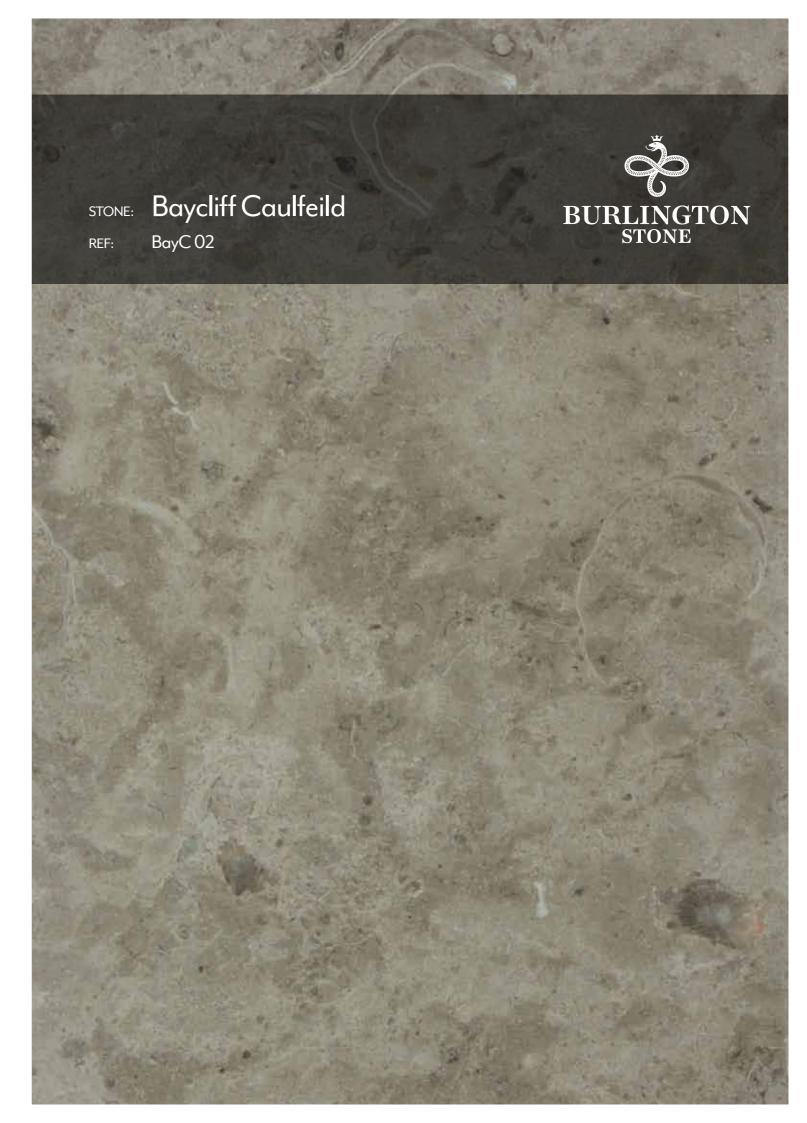
	¹⁹ /" 32	³ /"	1"	1 ¹ / ₄ "
Flooring	NA	24"×24"	48"×26"	48"×26"
Cladding etc	NA	24" × 24"	48"×26"	48"×26"


BURLINGTON STONE

Baycliff Caulfeild


The following pages show the colour variations available from our stocked range of products. For any bespoke requirements, the customer can determine their specific needs for the project and product choices can be made after reference to detailed samples. The uniqueness of Burlington natural stone means colour tone and markings can change as a consequence of its extraction from different stone seams and the finish carried out to its surface.


The colours shown are indicative only. Tile, cladding, worktops or any specific product choices should be made after reference to specific samples.



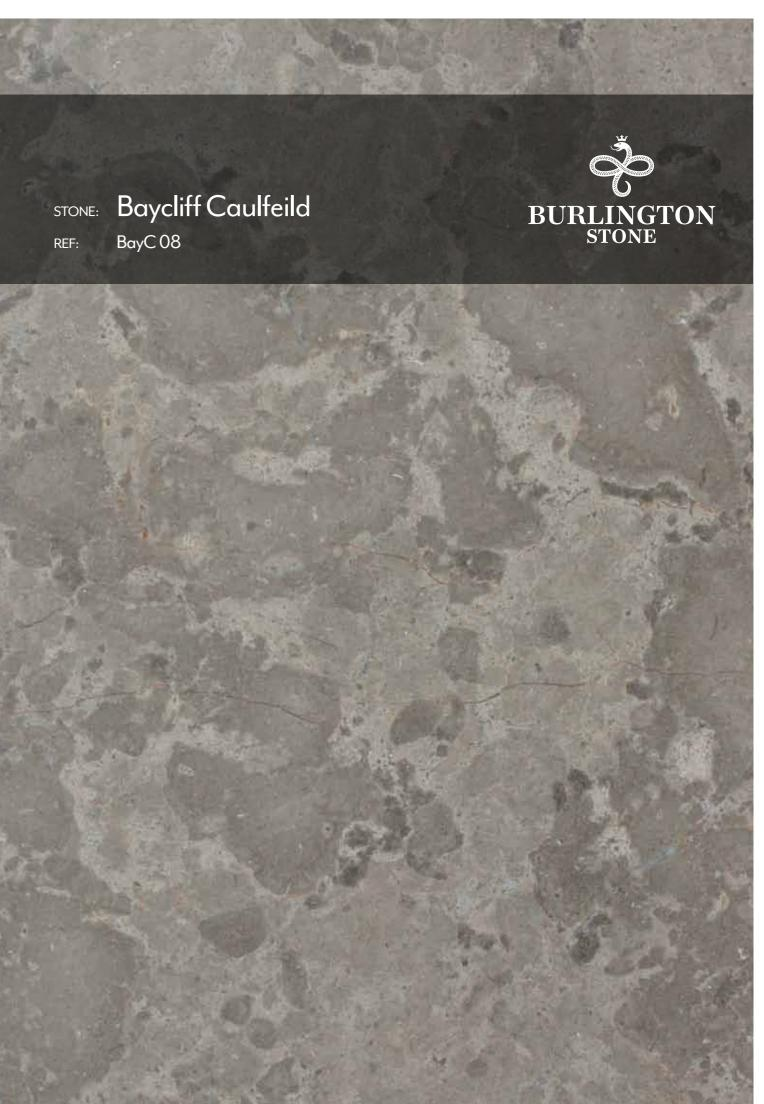



REF:

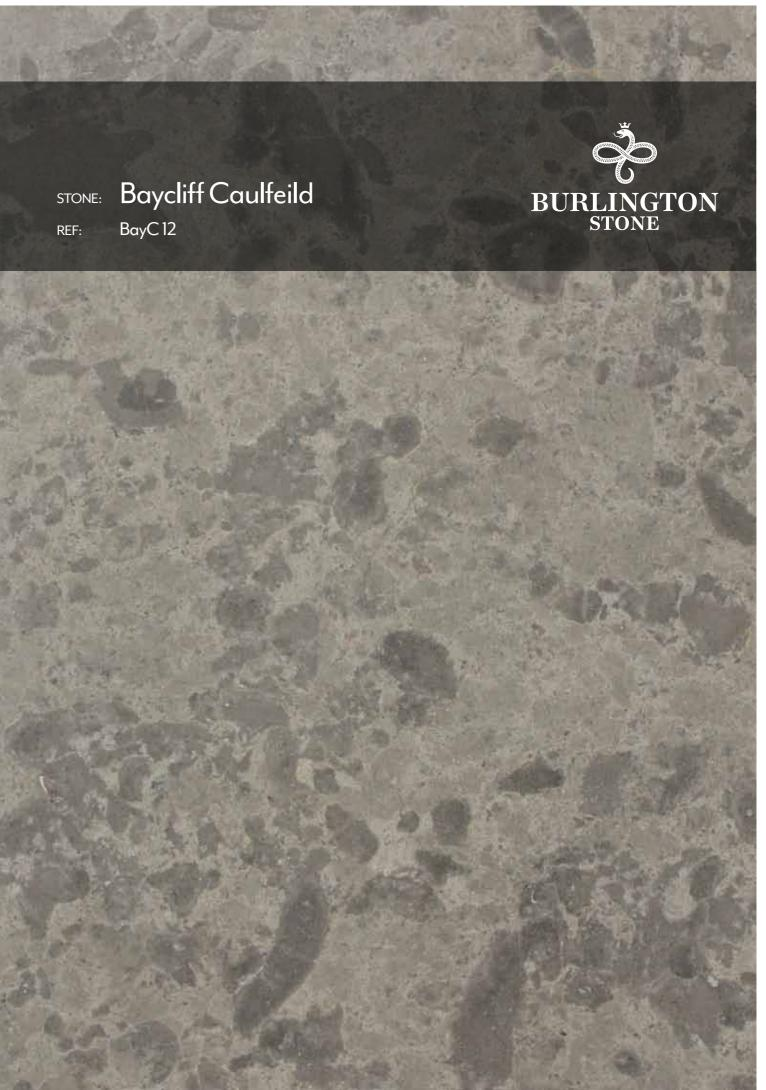


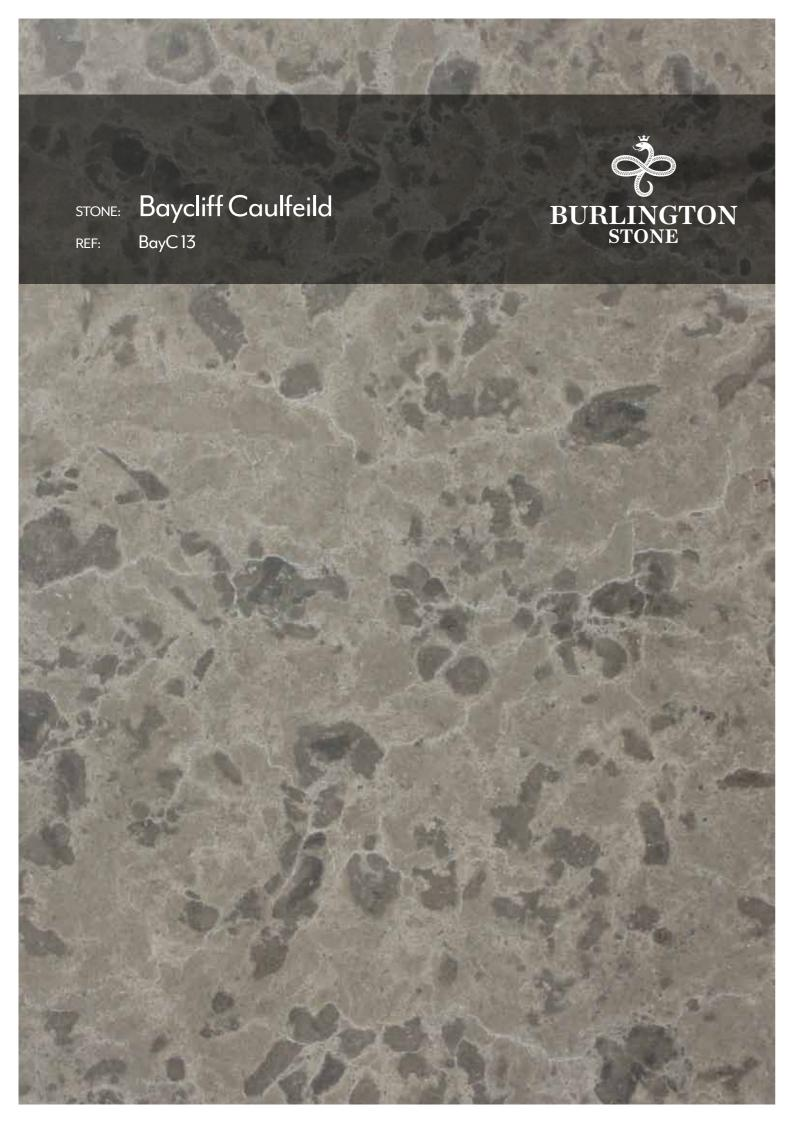


REF:

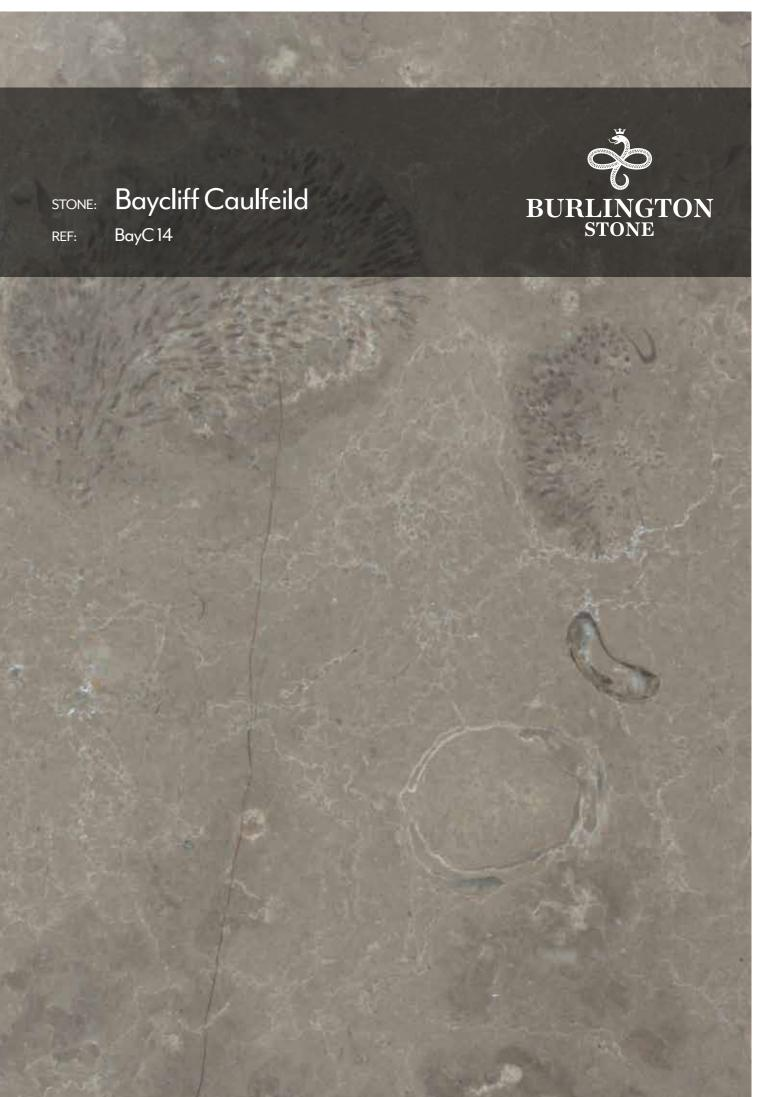







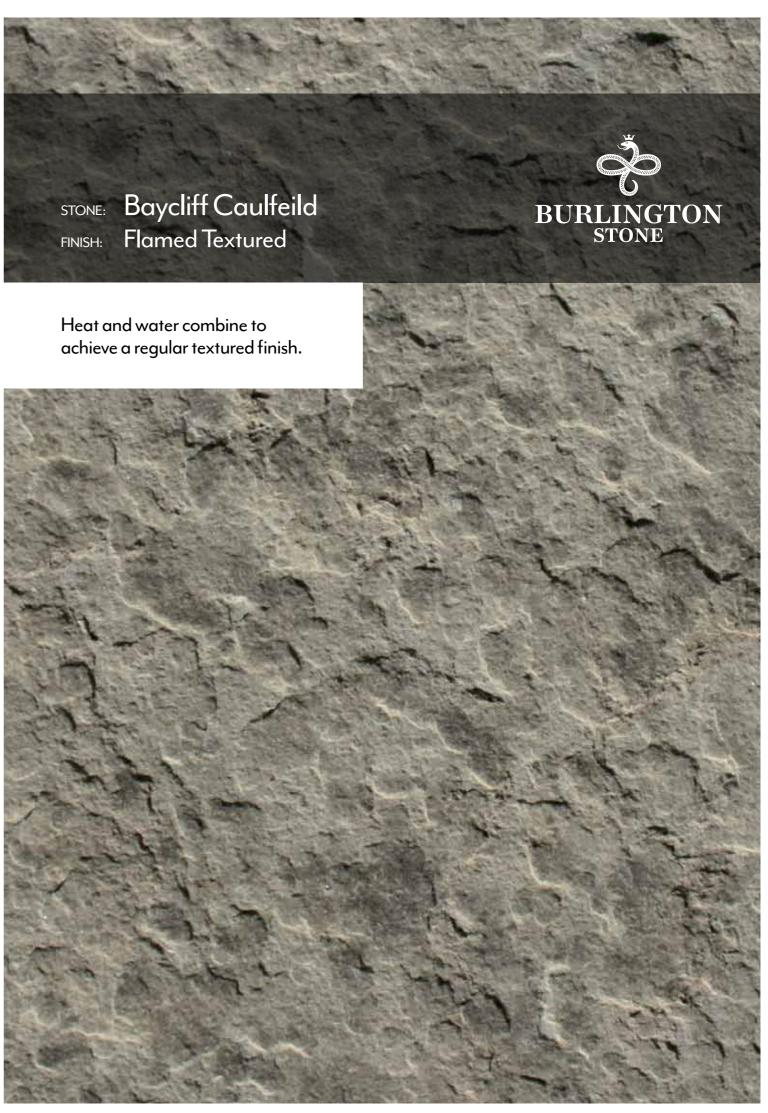



REF:







FINISH:






FINISH: Honed









EST 1843

ANAB











VISIT OUR SHOWROOMS

SOUTH LAKES Burlington Slate Limited Cavendish House Kirkby-in-Furness Cumbria LA177UN LONDON Burlington Slate Limited The SCIN Gallery Morelands 25-27 Old Street London ECIV 9HL


T +44 (0)1229 889 661 F +44 (0)1229 889 466

e: sales@burlingtonstone.co.uk

USA

Burlington Natstone Inc 2701 West 15th Street Suite 505 Plano TX 75075 USA T (972) 985 9182 F (972) 612 0847

www.burlingtonstone.co.uk





Holker Group